#### **Public Document Pack**



#### Additional / To Follow Agenda Items

This is a supplement to the original agenda and includes reports that are additional to the original agenda.

## Nottingham City Council Companies Governance Executive Committee

Date: Tuesday, 19 April 2022

**Time:** 3.00 pm

Place: Ground Floor Committee Room - Loxley House, Station Street, Nottingham,

NG2 3NG

Governance Officer: Phil Wye Direct Dial: 0115 876 4637

Agenda				
5	Council owned company discussion - Futures Advice, Skills and Employment	3 - 10		
7	Council owned company discussion - Futures Advice, Skills and Employment	11 - 20		
8	Council owned companies - financial update Report of the Interim Corporate Director for Finance and Resources	21 - 52		






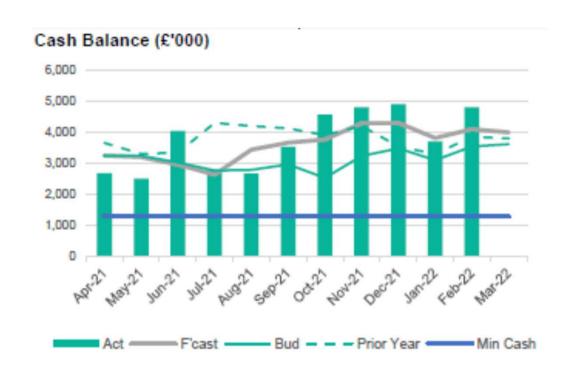
# Agenda:

Financial Overview
Business Plan
Priorities
Impact





## **Financial Position**



- Income = £18.8m
- £2.4m Growth PY
- Profit = £0.9m (5%)
- Cash at bank = £4.7m
- Investment opportunities through digital evolution to facilitate growth





# FY22/23 P&L

Scenario 2 - with 2 NCS Regions	East Midlands		East of England		Bus	Skills	Commorcial	Contingency	Operating	FMG	Total	
£'000	NCS	YPVA	RESTART	NCS	JETS	Eng	SKIIIS	Commercial	Contingency	Divisions	FIVIG	i Otai
Income	3,708	6,202	3,106	3,302	1,527	1,030	2,080	28	(440)	20,544	52	20,596
Salaries	(1,742)	(4,517)	(1,783)	(1,501)	(1,191)	(733)	(1,083)	(61)	0	(12,611)	(2,534)	(15,145)
Non-Pay Expenditure	(1,135)	(540)	(887)	(963)	(29)	(194)	(644)	(16)	68	(4,339)	(1,055)	(5,394)
Total Costs	(2,877)	(5,057)	(2,670)	(2,464)	(1,220)	(927)	(1,727)	(76)	68	(16,950)	(3,589)	(20,539)
Operating Profit	831	1,145	436	838	307	103	353	(48)	(371)	3,594	(3,537)	57
	22%	18%	14%	25%	20%	10%	17%	-172%	84%	17%	17%	<sup>†</sup> 0%
LGPS Redundancy provision Corporation Tax Net Profit										Overhead a income	as a % of	(1,415) (241) 1 (1,598)
Headcount Analysis												
FTEs	49.31	128.77	61.23	44.12	36.32	17.54	31.45	1.44		370.18	55.36	425.54







### **Priorities**

- Levelling Up and Devolution
- UK Shared Prosperity Fund
- National Careers Service Re-Tender
- DWP Restart reduction and cost re-profile
- Premises Strategy
- Governance Review
- Integration of Careers, Skills and Employment Strategies





### **Impact Dashboard**

#### **NEET Prevention Service**

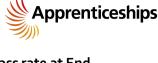


2838 year 11 into positive destination – 96.9%

**4.8%** of young people in years 12-13 NEET or Not Known against target of 5.5%



**300** Unemployed customers progressed into employment



100% pass rate at End-Point Assessment for all standards sat in 20/21 for Nottingham City Apprentices





**AEB** 

276 qualifications achieved

**92** Progressed into employment through SWAPs



**1332** customers engaged Jan – Dec 2021

651 progressed into job and learning outcomes 49%



**371** customers progressed in employment, education or training including:

**61** care leavers

28 through Housing Aid

**19** Supported Internships



80 Individuals supported through 25 SME

### IAPT INSIGHT

280 new starters

**47** supported into new employment

**89** Returned to work/Supported to Remain in work



**24** schools matched with Enterprise Adviser Network.

96% of N1 schools have achieved against the GBM6 benchmarks





- 16 learners progressed into volunteering
- 24 learners progressed into full time employment
- **25** learners progressed in parttime employment































